### 35<sup>th</sup> INTERNATIONAL COTTON CONFERENCE BREMEN 2021



PASSION FOR COTTON! INTERNATIONAL Cotton CONFERENCE THE HYBRID EDITION BREMEN 2021 | MARCH 17 - 18



#### Presentation

Session: Panel Discussion: Responsible Fibre Production Programs (C2)

Title: Climate +

Speaker: La Rhea Pepper, Textile Exchange, Wyoming, USA

Presentations are available on the conference archive: <u>https://baumwollboerse.de/en/cotton-conference/lectures/</u>

Conference Organization

Faserinstitut Bremen e.V., Bremen, Germany. E-Mail: <u>conference@faserinstitut.de</u>

Bremer Baumwollboerse, Bremen, Germany. E-Mail: info@baumwollboerse.de

# Welcome to 2021 CLIMATE+

TextileExchangeVISION 2030Soil HealthBiodiversity•Water



### OUR MISSION

Textile Exchange **inspires** and **equips** people to **accelerate** adoption of preferred materials in the textile value chain. We focus on **carbon reduction, soil health, water and biodiversity** as part of our holistic approach to drive positive impact for the entire industry.

### OUR VISION

We envision a global textile industry that **protects** and **restores the environment**, while **enhancing lives**. By 2030 we aspire to guide the textile industry to **reduce** GHG emissions (CO<sub>2</sub> equivalents) by **45% from a 2020 baseline.** 

### OUR STRATEGY

Our strategy is to accelerate climate action in the textile industry by providing trusted data and reporting, market-based solutions, and a community that can do what no single company or organization can do alone.

# Textile Exchange by the numbers\*





Active Members of Textile Exchange



Participants across 11 Round Tables



Companies engaged in benchmarking their use of preferred materials



Industry professionals convened at our most recent Conference **27,000** 

Sites in 83 countries certified to our 7 active standards **(D)** 70+

Online educational events hosted throughout 2020

# Our Member (& Partner) Network





# CLIMATE **G** TextileExchange • VISION 2030


A driving force for urgent climate action in textile fiber and materials production.

Enabling and guiding the textile industry to reduce GHG emissions (CO2 equivalents) **45% by 2030** in the pre-spinning phase of textile fiber and materials production.



#### **Grounded in Partnership+**

Amplifying positive impacts in soil health, water, + biodiversity.





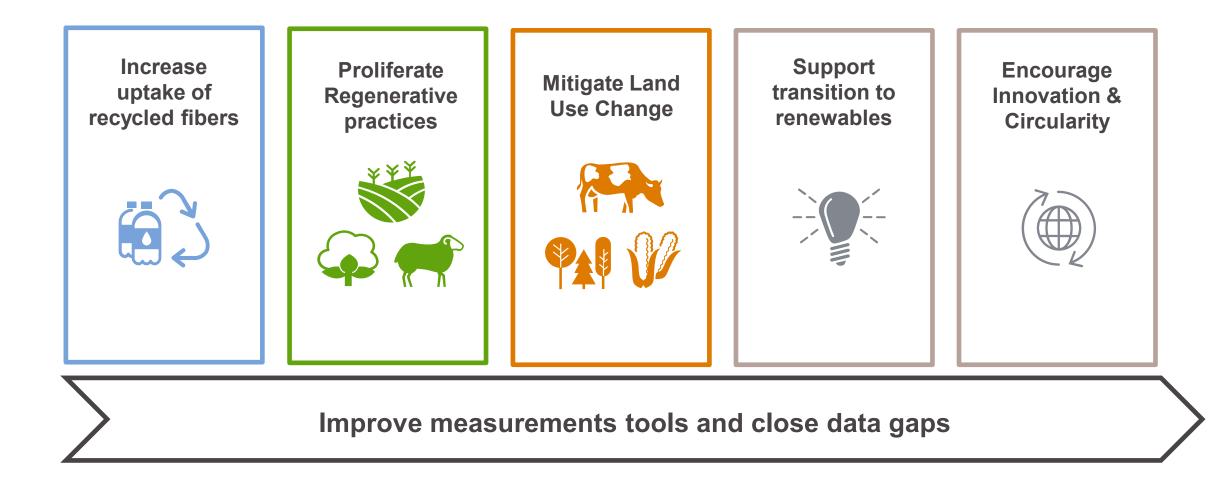
### Partnering & Convening to Address Impacts

Meaningful change will only occur through collaboration & recognition of the interconnected supply chain.





## **Key Climate Strategies**





### Calculating the GHG Footprint of Raw Materials



To estimate the GHG emissions for raw materials, we used:

- a) Global fiber volume data from the latest Preferred Fiber & Materials Market Report
- b) Higg MSI GHG "mid-points"

• While these inputs allow us to make a reasonable estimate, **there are limitations**, for example:

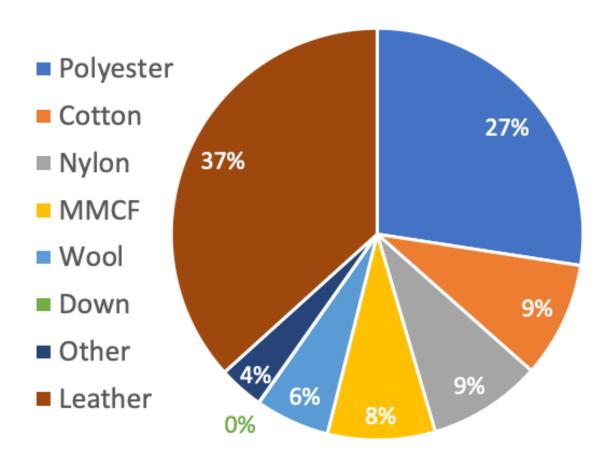


- **Outdated** data midpoints and methodologies
- Limitations of scope (no land use change, biogenic carbon and soil carbon) etc.
- Missing emissions factors for specific initiatives and standards
- Incomplete volume information (e.g., other synthetics)
- Textile Exchange is committed to pursuing an LCA+ approach through our definition work, as well as improving LCA data sets, so that impacts are more accurate and inclusive.



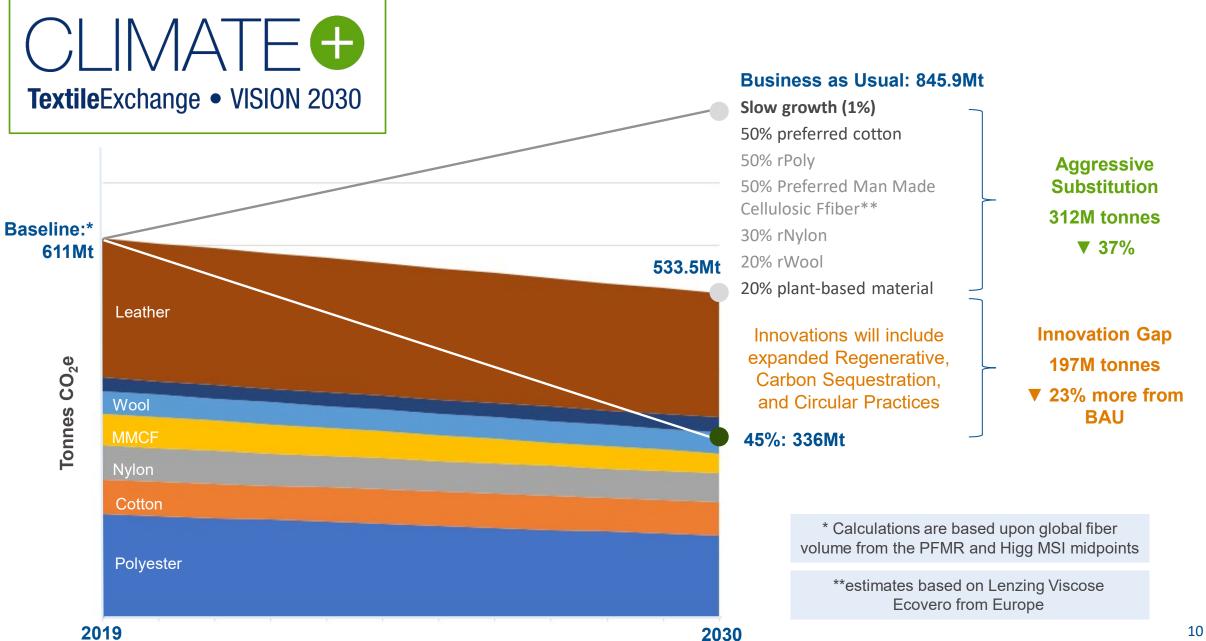
### **Baseline: 2019 Emissions**

### 611 million tonnes CO<sub>2</sub>e



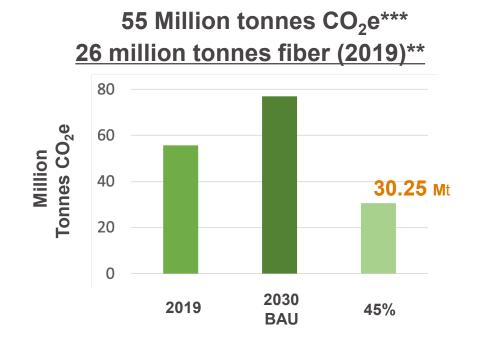
### Fiber Volume 2019

Material	Tonnes	%
Polyester	57,700,000	52.5%
Cotton	26,000,000	23.7%
Nylon	5,580,000	5.1%
MMCF	7,084,100	6.4%
Wool	1,070,000	1.0%
Down	270,000	0.2%
Other	4,870,216	4.4%
Leather	7,300,000	6.6%
Total	109,874,316	100%





### Cotton



Key Sources of Emissions*		
Field emissions	30 to 60%	
Irrigation	8 to 28%	
Fertilizer production	~20%	
Farm equipment operations	12 to 23%	
Pesticides	~1%	
Transport	2 to 4%	
Ginning	10 to 20%	

\*Rough estimates across LCAs in the Higg MSI \*\*Calculated using global fiber volume in the PFMR \*\*\*Calculated using available GHG emissions in the MSI



# A "Common Ground" for us all.

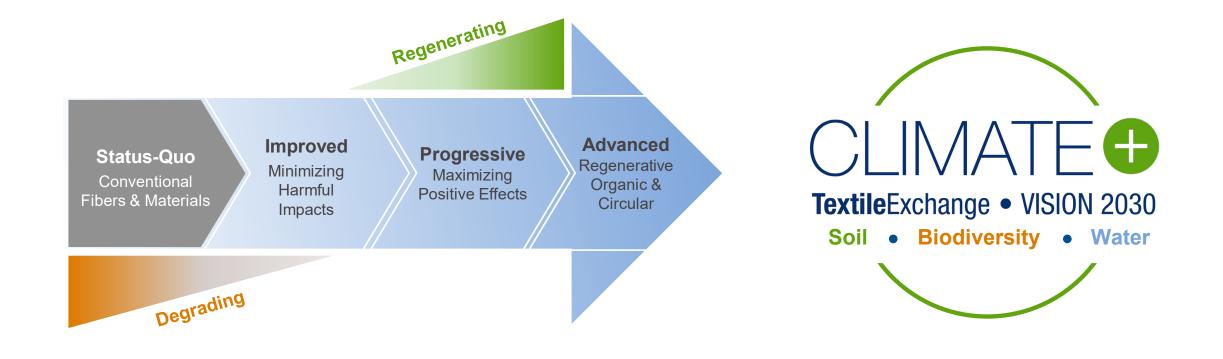
# Soil health is core to our Climate+ Strategy

With additional benefits for carbon sequestration, climate resilience, farmer livelihoods, biodiversity, and reduced agro-chemical inputs.

- Reduce dependence upon synthetic fertilizers & pesticides
- Building Biodiversity
- Improved water use and retention

### The Industry's Direction of Travel Encouraging Continuous Improvement





### 2025 Sustainable Cotton Challenge Second Annual Report 2020 https://textileexchange.org/2025-sustainable-cotton-challenge/





2017 122+ Brands, Retailers &

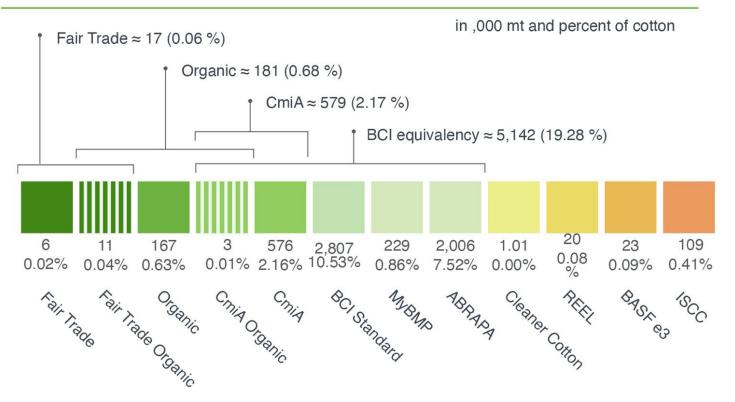
Formed in

7 Suppliers
have committed
to sourcing
100%
sustainable

cotton by 2025

# 2025 Sustainable Cotton Challenge

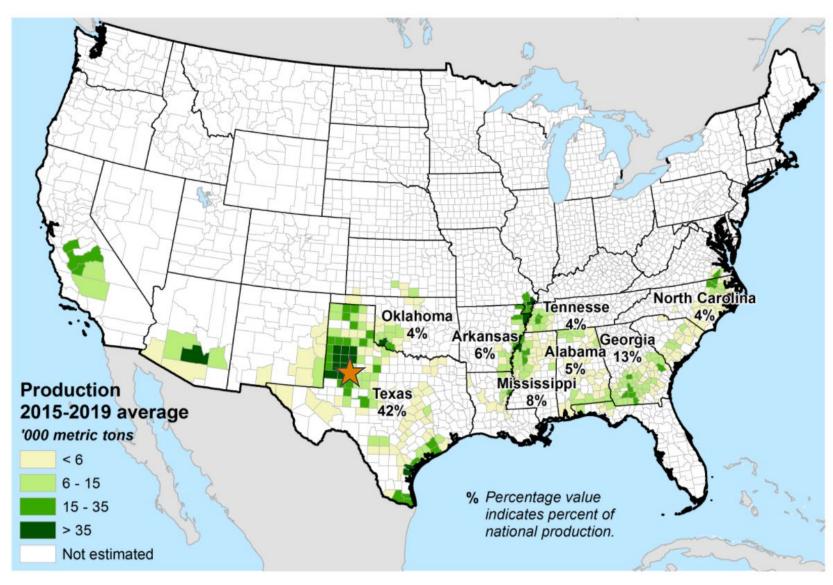
## PREFERRED COTTON FIBER PRODUCTION IN 2017/18





- ISCC
- BASF e3
- REEL
- Cleaner Cotton
- ABRAPA
- MyBMP
- BCI
- CmiA
- CmiA Organic
- Fair Trade
- Fair Trade Organic
- Organic
- Regenerative Organic Certified
- US Cotton Trust Protocol

# **Cotton Production in the U.S.**

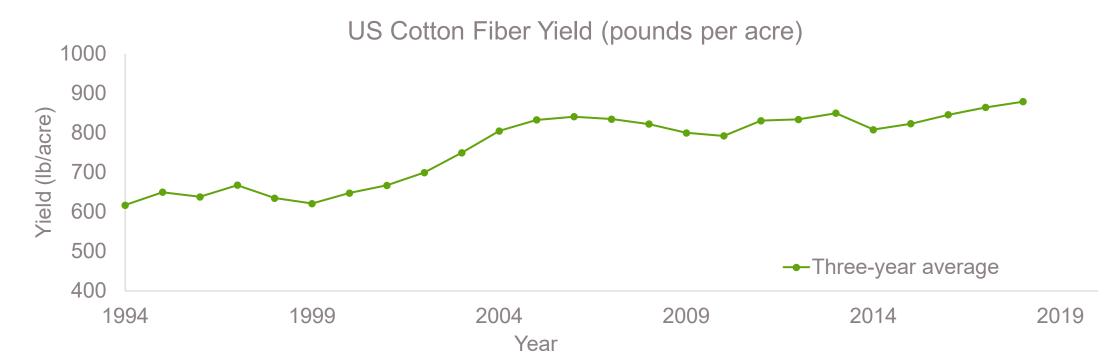


USDA Foreign Agricultural Service Global Market Analysis International Production Assessment Division

Source: USDA National Agricultural Statistics Service (2020). Global Crop Production Maps By Region: Cotton. https://ipad.fas.usda.gov/rssiws/al/crop\_production\_maps/us /USA Cotton Total Lev2 Prod.png



# **U.S. Cotton Yield Trends**



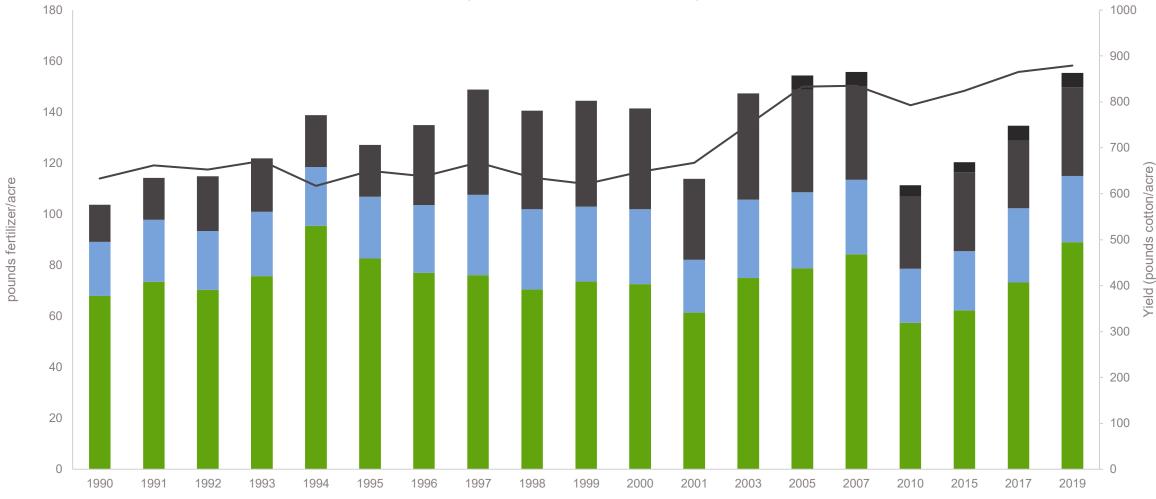
- Yields have increased for both time periods:
  - 1994 to 2019 by 43% (USDA NASS QS)
  - 2010 to 2019 by 11% (USDA NASS QS)
- Three-year rolling average was used which is standard practice or reporting yield through time



#### Reference:

U.S. Department of Agriculture, National Agricultural Statistics Service Quick Stats. https://quickstats.nass.usda.gov/ (USDA NASS QS)

#### USDA NASS Fertilizer Applications (pounds fertilizer/acre)



Potash

Sulfur

—Yield (3 yr. avg.)



22

Nitrogen

Phosphate

# U.S. Price of Cotton 1990-2019



• The inflation-adjusted cotton price per pound decreased ~46% from 1990 to 2019. (USDA NASS QS)





# Moving from a **\$Price\$** to a **Value Paradigm**

- 1. Prioritize Natural Capital Accounting.
- 2. Invest in a new textile economy based on *Regenerative* and *Circular* principles.
- 3. Adopt and Implement a *Preferred Fiber Strategy*.
- 4. Collectively approaching governments.
- 5. Increasing Consumer Engagement.
- 6. Invest in Impact Incentives.
- 7. Plan for long term *Climate Resilience*.



### **Annual Conference**

The 2020 Textile Sustainability Conference convened more than 1,250 industry professionals from 50 countries, representing 580+ companies.

#TextileExchange20 was a virtual event in response to the COVID-19 pandemic and was accessible globally. For the second year in a row, our conference was recognized as being climate neutral through a partnership with South Pole.

The 2021 Textile Sustainability Conference is scheduled to take place in Dublin, Ireland on November 15–19, 2021.



## Thank you



#### TextileExchange.org

#### LaRhea@TextileExchange.org

#### © Copyright Notice

This presentation is protected by U.S. and International copyright laws.

Textile Exchange welcomes you to use slides from this collection for your presentations on the condition that:

- The slides are not altered from the way it is presented in its original format, this includes changing colors and style.
  - The Textile Exchange logo should not be removed.
  - Adding logos and/or content is not permitted without written permission from Textile Exchange.
- Any presentation using this content or any form of this content should acknowledge Textile Exchange as the author.