

### **PRESENTATION**

Session: A Wider View

Title: World Cotton Trade Statistics

Speaker: Parkhi Vats, ICAC, Washington D.C., USA

Presentations are available in the conference archive: <a href="https://baumwollboerse.de/en/competencies/international-cotton-conference/speeches/">https://baumwollboerse.de/en/competencies/international-cotton-conference/speeches/</a>

#### **Conference Organization**

Faserinstitut Bremen e.V., Bremen, Germany. E-Mail: <a href="mailto:conference@faserinstitut.de">conference@faserinstitut.de</a>
Bremer Baumwollboerse, Bremen, Germany. E-Mail: <a href="mailto:info@baumwollboerse.de">info@baumwollboerse.de</a>



## Story so far..

#### **Dec 2021**

The US-China
Phase 1
Economic and
Trade
Agreement
comes to an end

#### **JUNE 2022**

The Uyghur Forced Labor
Prevention Act came into effect
on June 21, 2022.
Bad weather updates from major
cotton producing countries.



The cotton market was riding on several bull variables



Feb- March 2022

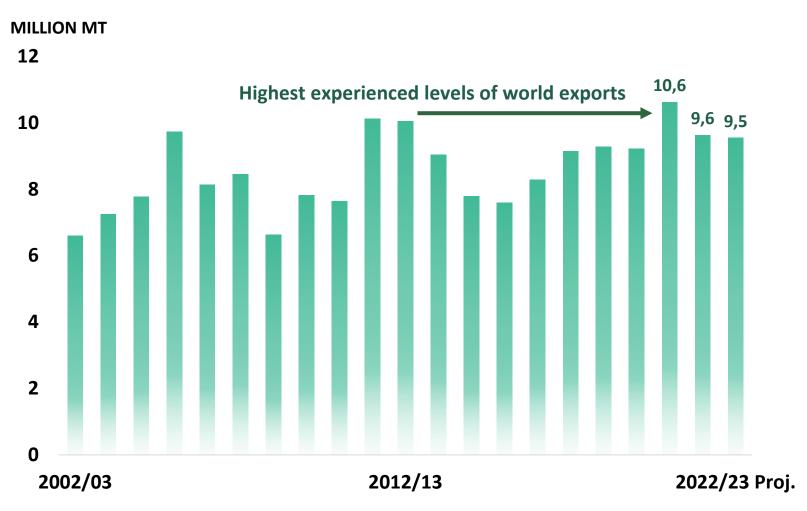
Russian invasion of Ukraine which lead to sanctions against Russia.

Covid-19 related lockdowns in China





### World cotton trade trend



Exports reached its highest experienced levels of all times in 2020/21.

World exports are currently 9% lower than the previous season at 9.6 million tonnes.

For the next season, exports are estimated to fall further by 1%.

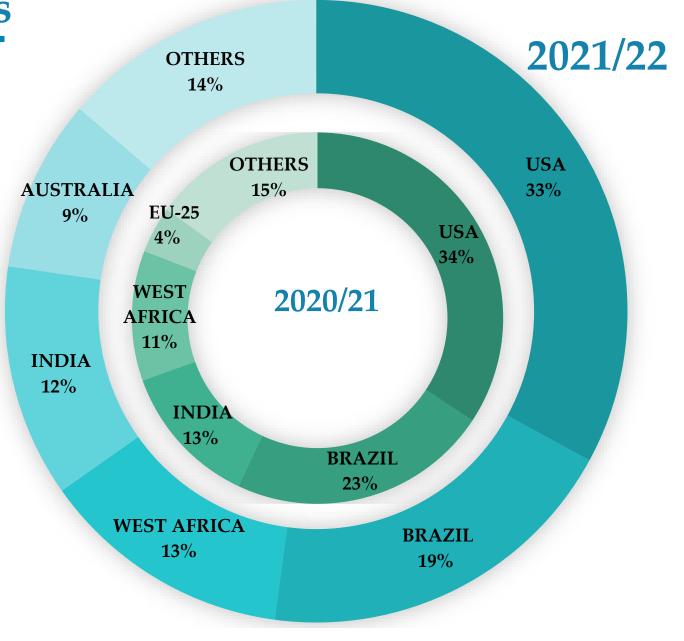


## Leading cotton lint exporters

Top 5 exporters at the end of 20/21 season were US, Brazil, India, West Africa and EU.

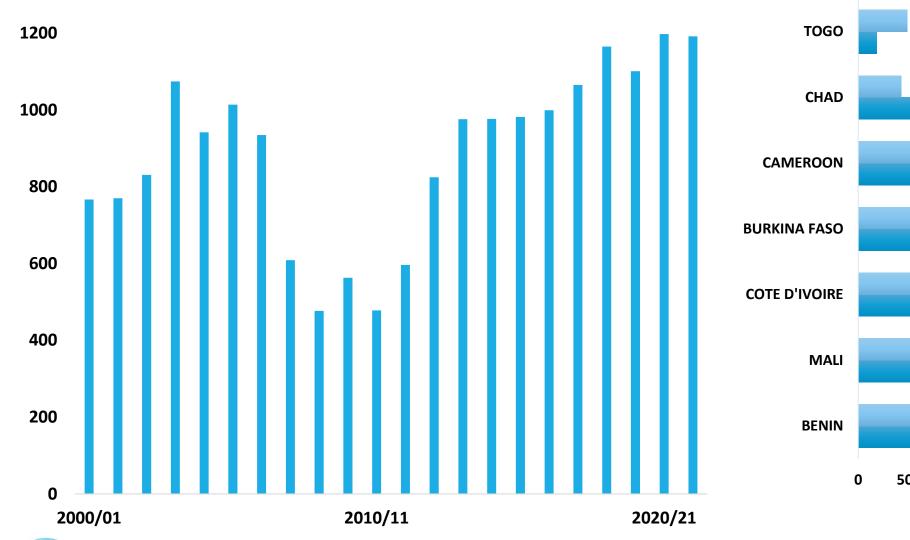
At the end of 21/22 season, Australia had replaced EU to regain its position amongst the top 5 world cotton lint exporters.

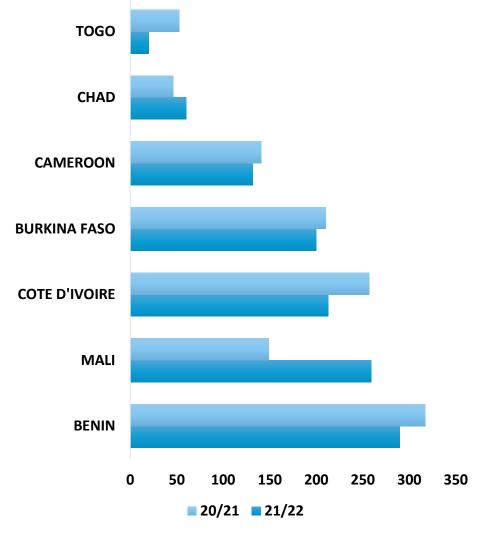
United States remains the leading exporter of cotton lint.





## **West Africa Exports**



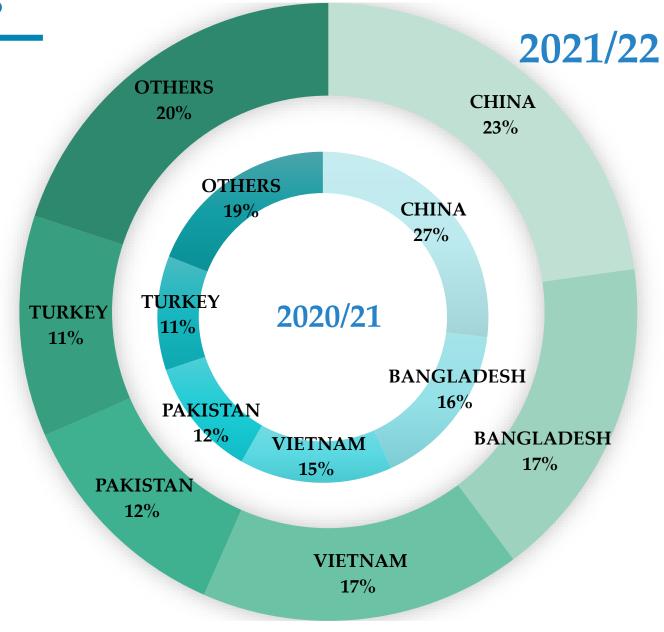




Leading cotton lint importers

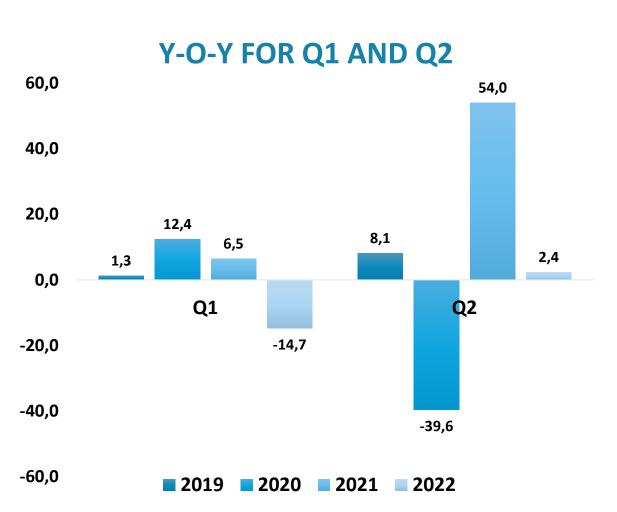
China remains the top importer

Other major importers have maintained their levels and market shares of imports.






## Has the cotton trade started slowing down?







## Variables impacting cotton trade



## Could there be a production shortfall?



CHINA

Heat wave before harvest season and record-low water levels in the Yangtze river, crucial for global supply chain.

> Pakistan Floods have affected around 45% of cotton crop.

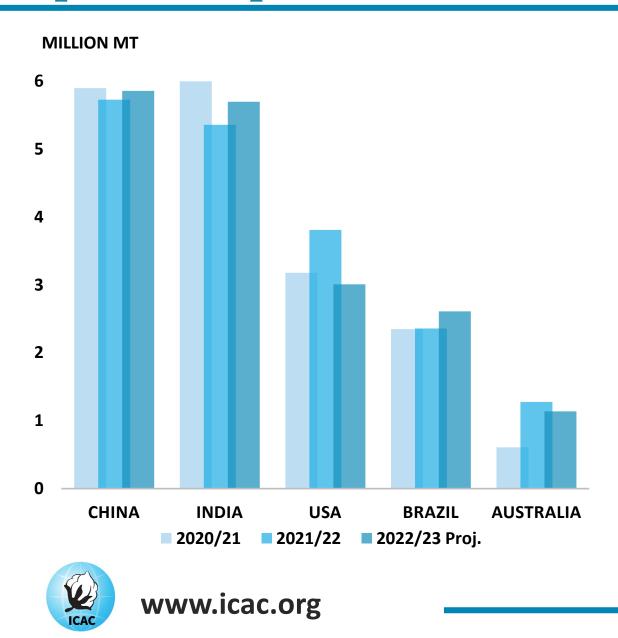
INDIA

Floods in Gujarat (one of the largest states producing cotton) and leaf curl virus in the northern states.

www.icac.org

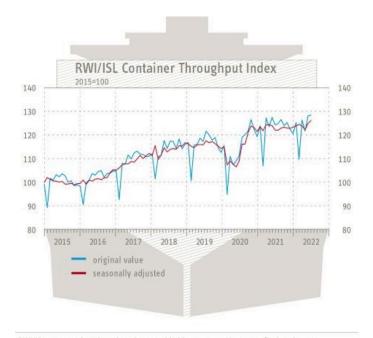
cotton yield

## Top 5 world producers



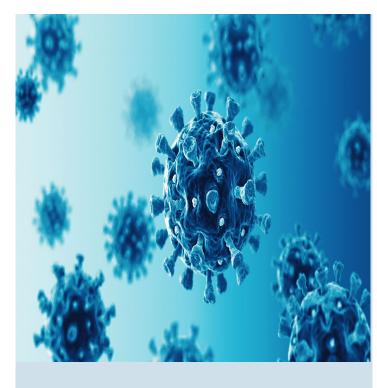


## Supply Chain issues and the never-ending pandemic

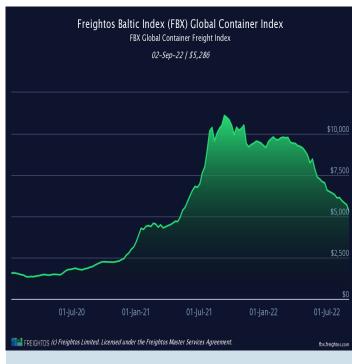


RWI/ISL computations based on data provided by 94 ports. May 2022: flash estimate.

Container Throughput Index is showing significant recovery in container throughput.



Covid-19 related lockdowns in Q1 and Sept 2022 in China.




Having soared throughout the pandemic, the cost of shipping declined in March 2022.



## Possible Impacts on Consumption

What happens to **High cotton** commodity prices markets when recession hits Covid related closures **Expected impact** on textiles demand



## **Policy Changes**

US-CHINA TRADE PARTNERSHIP

CHANGE IN TRADE PARTNERS PROFILE

UPWARD PUSH TO THE COST OF PRODUCTION

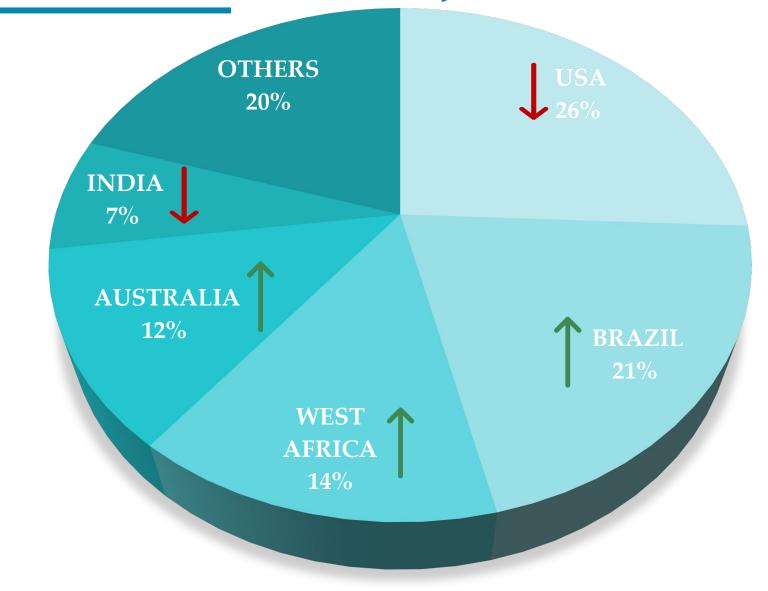


# TRADE PROJECTIONS?



## **Export Projections**

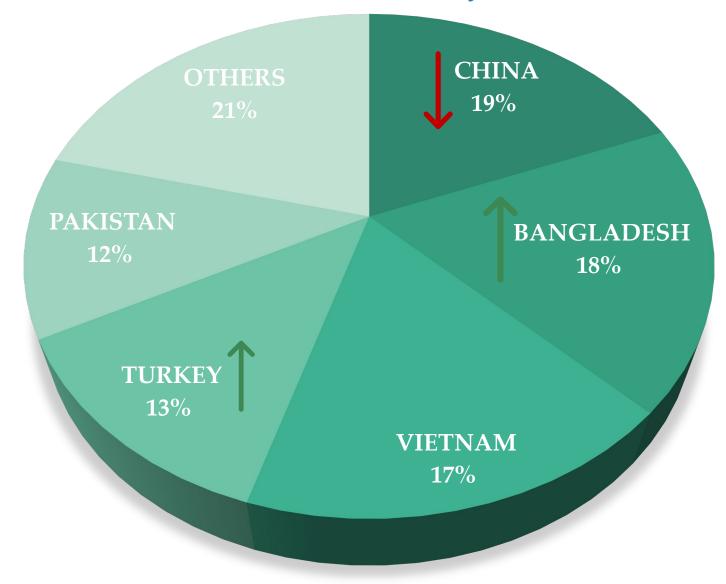
2022/23 PROJ.





## **Import Projections**

### 2022/23 PROJ.





## One stop for all your cotton data needs!



Supply & Demand Import & Export Tools





### Thank You

Happy to take any questions now or via email-Parkhi@icac.org

